#### IVD solutions through partnership



## MAST<sup>®</sup> CARBA PACE

## Pseudomonas, Acinetobacter, Enterobacterales Rapid carbapenemase detection

- Rapid results in less than 10 minutes
- Simple test process in 5 easy steps
- Cost effective screening solution
- High sensitivity and specificity



## MAST<sup>®</sup> CARBA PACE

An increase in antimicrobial resistance is one of the most urgent global challenges facing the field of healthcare. Healthcare associated infections (HAI) are one of the most common adverse effects in care delivery and the occurrences of epidemics of HAI are a major public health problem (WHO 2017).

Carbapenem resistant Gram negative bacteria, including Enterobacterales (CRE), *Pseudomonas aeruginosa* and *Acinetobacter baumannii* are an emerging cause of HAI and accordingly a global public healthcare concern due to high levels of antimicrobial resistance and ability for widespread transmission. It is important to recognise carriers quickly to prevent and control the spread in nosocomial and community settings and also to aid antibiotic stewardship.

### MAST® CARBA PACE

**Mast Group Ltd**. remains at the forefront of the fight against such threats and as such has developed a colorimetric test which rapidly detects carbapenemase producing *Pseudomonas* spp., *Acinetobacter* spp. and Enterobacterales using a novel chromogenic cephalosporin analogue for which there is a patent pending for its application.

The new **MAST**<sup>®</sup> CARBA PACE is a simple cost effective screening solution providing fast results within 10 minutes, yet reliable in detecting carbapenemase production to support patient treatment. Additionally, no special equipment is required allowing it to be easily integrated into any laboratory workflows.

The basis of this colorimetric test is the hydrolysis of the chromogenic cephalosporin analogue, eliminating the effects of ESBL and AmpC enzymes using suitable inhibitor compounds, providing specific carbapenemase detection. Therefore only distinguishing epidemiologically significant carbapenem resistance, avoiding unnecessary patient isolation.

## Benefits of MAST® CARBA PACE

Rapid time to result	-	Once the test organism is added to the test solution results are available within 10 minutes
Cost effective	-	Conveniently contains 48 tests per kit, allowing quick identification of carbapenemase producers, assisting with prompt isolation of carriers to prevent cross transmission
Easily integrated into any laboratory	-	Requiring only standard microbiological supplies making this adaptable to any laboratory workflows
Easy to Use	-	Simple test procedure, with 5 simple steps (see figure 1), colour change from yellow to orange/red indicates carbapenemase activity
Quality	-	Validated using a panel of organisms including VIM, IMP, NDM, OXA-48-like, OXA-23 and KPC high sensitivity and specificity of 96% and 91% respectively
Complementary molecular range	-	Provides a quality first tier screen prior to molecular detection and characterisation using <b>MAST</b> ISOPLEX <sup>®</sup> <i>CRE-ART</i> .

# MAST<sup>®</sup> CARBA PACE

### **Simple test Process**

### Reconstitute

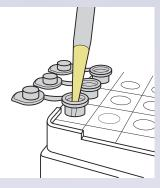


Reconstitute the pellet by tipping the entire contents of vial RB into vial PEL.



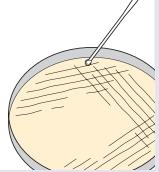
Allow the pellet to fully dissolve at room temperature for 1 minute and mix contents by gently vortexing for 10 seconds.

#### Dispense



Dispense 250µl of reconstituted solution into the tubes provided. One tube per test.

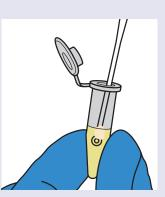
#### Inoculate



Use a pure, fresh culture of the test organism.



Take an approximate 1 - 5µl loopful of organism.

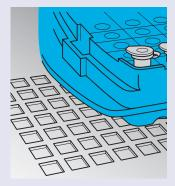


Add to the tube containing test solution.



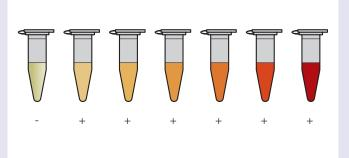
Mix well by vortexing for 20 seconds.

#### Incubate



Incubate at 35±1°C for 10 minutes.

### Read by eye



Record the colour of the test solution immediately or up to 20 minutes after incubation.

## MAST<sup>®</sup> CARBA PACE

## **Ordering Information**

Order Code	Product	Pack Size	No. Tests
PACE-ID	MAST <sup>®</sup> CARBA PACE For the rapid detection of carbapenemase producing Enterobacterales, <i>Pseudomonas</i> spp. & <i>Acinetobacter</i> spp.	4 × 12 tests	48

#### Additional products from Masts AMR range

Order Code	Product	No. Tests
DNA/LYO5	MAST ISOPLEX <sup>®</sup> CRE-ART Rapid molecular carbapenemase detection (LAMP technology)	10
D73C	MASTDISCS <sup>®</sup> Combi Carba plus	50
D72C	MASTDISCS <sup>®</sup> Combi AmpC, ESBL & Carbapenemase Detection Set	50
D76C	ESBL Detection Set (EUCAST)	50

#### References

Guidelines for the prevention and control of carbapenem-resistant Enterobacteriaceae, Acinetobacter baumannii and Pseudomonas aeruginosa in health care facilities.World Health Organisation 2017.

Acute trust toolkit for the early detection, management and control of carbapenemase-producing Enterobacteriaceae (Published: December 2013 PHE publications gateway number: 2013314)

#### Acknowledgement

HMRZ compound used in this product was developed by Dr. Hideaki Hanaki of Kitasato Institute, Japan.



#### IVD solutions through partnership

#### Mast Group Ltd.

Mast House, Derby Road, Bootle, Merseyside L20 1EA Tel: + 44 (0) 151 933 7277 e-mail: sales@mast-group.com

Mast Diagnostica GmbH Teldstrasse 20,DE-23858 Reinfeld Tel: + 49 (0) 4533 2007 0 Fax: + 49 (0) 4533 2007 68 e-mail: mast@mast-diagnostica.de

#### Mast Diagnostic 12 Rue Jean-Jacques Mention, CS 91106, 80011 Amiens CEDEX 1 Tél. + 33 (0) 322 80 80 67 Fax + 33 (0) 322 80 99 22 e-mail: info@mast-diagnostic.fr



#### www.mast-group.com